

## Every Student Succeeds Act (ESSA) Accountability State Plan Addendum for the 2022-23 School Year

Overview

### Accountability Restart Timeline






## **NYSED Values & Public Comment**



## ESSA Accountability State Plan Addendum and Public Comment form available on the NYSED webpage:


http://www.nysed.gov/accountability/school -and-district -accountability





#### According to USDE Guidelines:


- An SEA may make one-year or longer-term changes to its approved ESEA consolidated State plan, consistent with ESEA requirements.
- An SEA may consider changes to Long-Term goals and Measurements of Interim Progress (MIPs) for Academic Achievement, Graduation Rates, and Progress in Achieving English Language Proficiency (ELP) due to the impact of COVID-19 and resulting disruptions on school performance.
- An SEA has discretion to modify its methodology for its system of annual meaningful differentiation, which must include all schools in the State and be based on all indicators (or may replace the Other Academic Indicator).



#### **Accountability Restart Constraints**


According to USDE Guidelines:

Each SEA is required to annually measure the achievement of not less than 95



#### Pandemic Impact on Accountability Indicators





Elementary/Middle	High School
Weighted Average Achievement *	Weighted Average Achievement **
Core Subject Performance *	Core Subject Performance **
ELP	ELP
Chronic Absenteeism	Chronic Absenteeism
	Graduation Rate

Note: For all the indicators except ELP, rank -based cut -points will be used to assign performance levels.

#### Indicators dropped for the 2022 -23 SY

Elementary/Middle	High School
Academic Progress	Academic Progress
Growth	CCCR



\* Grades 3-8 ELA, Grades 3-8 Math, and Grades 4 and 8 Science


\*\* Four-Year Cohort results for ELA, Math, Science, and Social Studies

### Splitting of High School Composite Performance

USDE does not permit students with Regents exemptions to be excluded from Composite Performance calculations. Therefore, for the 2021- 22 SY, NYSED has decided to split high school Composite Performance into Weighted Average Achievement and Core Subject Performance. The Performance Indices for Weighted Average Achievement and Core Subject Performance will be calculated using the following formula:

$$100 \quad \frac{(2) + 2(3) + 2.5(4)}{(2) + 2.5(4)}$$

Weighted (Wtd.) Average Achievement Denominator



#### Proposed Scenario Tables for the 2022- 23 SY

Elementary and Middle Level 2022- 23 SY Scenario Table				
Scenarios				

## Identification Methodology for the 2022- 23 SY

Scenarios	Current Status	Weighted	Core	ELP*	Chronic Absenteeism
1	Any	Both Level 1		Any Level (None, 1-4)	Any Level (None, 1-4)
2	CSI	Either Level 1		Both Not Level 3 or 4	
3	TSI	Either Level 1		Both Not Level 3 or 4	
4	Any	Level 2	Level 1	Both No	ot Level 3 or 4
5	Any	Level 1	None	Both No	ot Level 3 or 4
6	Any	Level 1	Level 2	Both No	t Leve <b>C\$b</b> BQSI

Elementary and Middle Level 2022- 23 SY Scenario Table




#### Pre-Pandemic CSI Exit Criteria

Commissioner's Regulations Section 100.21 states that schools identified for CSI may exit status two ways:


- 1. For two consecutive years:
  - a. Composite Performance Level and Student Growth/Graduation Rate Level are both Level 2 or higher; or
  - b. Composite Performance Index and Mean Growth Percentile/Graduation Rate (average 4,5,6) are higher than at the time of identification (2017-18 SY); and the Combined Composite Performance and Student Growth/Graduation Rate is a Level 2 or higher; and none of the following is Level 1: Academic Progress, English Language Proficiency, Chronic Absenteeism, and CCCR.
- 2. School is not on the new list of schools identified for CSI that is created every third year as a consequence of the school having improved performance on the measures used to identify schools for CSI.

Note: School may not exit CSI status if the school is required to implement a Participation Rate Improvement Plan.



### TSI Exit Criteria for the 2022-23 SY

Pre-Pandemic Exit Criteria	Proposed Exit Criteria for the 2022- 23 SY
<ul> <li>There is no specific USDE guidance regarding exiting schools identified for TSI.</li> </ul>	<ul> <li>If the school does not meet the TSI identification criteria in the 2021.78 396.579 364.</li> </ul>
• Commissioner's Regulations Section 100.21 states that schools identified for TSI may exit the status, if for two consecutive years it would not meet the TSI criteria.	Note: Shool (m)-1.66 ( i)2.677ic Eon Rate Improv
<ul> <li>Note: School may not exit TSI status if the school is required to implement a Participation Rate Improvement Plan.</li> </ul>	



### ATSI Exit Criteria for the 2022- 23 SY

# Pre-Pandemic Exit CriteriaProposed Exit Criteria for the 2022 -23 SYUnder NYSED's ESSA Plan, schools identified for Additional<br/>Targeted Support and Improvement (ATSI) were first identified<br/>for TSI in the 2018-19 school year.To exit ATSI status the school must not be in the new TSI List and<br/>must meet one of the following conditions:

ESSA gives states flexibility in determining the criteria by which schools may exit Additional TSI (ATSI) status as long as those exit criteria ensure continued progress to improve student academic achievement and school success in no more than four years. While not codified in regulations, schools identified for ATSI may also be removed from status by meeting two years of not meeting TSI criteria.

Note: School may not exit ATSI status if the school is required to implement a Participation Rate Improvement Plan.

- 1. Weighted Average Achievement is Level 1 at the time of identification (2017-18 SY), the 2021-22 SY absolute performance is higher than in the 2017-18 SY.
- 2. Core Subject Performance is Level 1 at the time of identification (2017-18 SY), the 2021-22 SY absolute performance is higher than in the 2017-18 SY.
- Graduation Rate is Level 1 at the time of identification (2017-18 SY), the 2021-22 SY absolute performance is higher than in the 2017-18 Sw (22)Tj06.5 (el) 004 Tw (18 )Tjh(i)-0.8 (m)-25.2 (e 0.8rfB( )6.4 (el)-0.7



#### Pre-Pandemic Exit Criteria

- If the identified subgroup (including All Students group) does not meet any of the identification scenarios for two consecutive years, then the subgroup will make progress.
- Additionally, all schools identified for CSI and TSI within the district must make progress for two years.


#### Proposed Exit Criteria for the 2022- 23 SY

- Exit all Target Districts that are identified at the district level only (i.e., there are no schools identified for CSI or TSI within the district).
- A district with schools identified for CSI/TSI that were identified for its own subgroup will make progress by not meeting the respective subgroup identification criteria using 2021-22 SY data.
- Additionally, all schools identified for CSI and TSI in the district must exit status using 2021-22 SY data.



#### ESSA Accountability State Plan Addendum and Public Comment form available on the ESSA webpage: http://www.nysed.gov/accountability/school -and-district -accountability





## **Thank You!**

#### ESSA Accountability State Plan Addendum: http://www.nysed.gov/accountability/school -and-district accountability

Public Comment form available:

http://www.nysed.gov/accountability/school -and-district accountability

PDF version of this webinar available:

http://www.nysed.gov/accountability/school -and-district accountability

Questions may be submitted: <u>accountinfo @nysed.gov</u>

